Osool & Bakheet Saudi Trading Equity Fund

Fact Sheet | Ending of First Quarter 2022

Fund Objectives

| The Fund's primary objective is to maximize capital |
|---|
| growth by achieving a positive return versus its |
| benchmark while minimizing potential risks through |
| investing in Saudi Joint stock companies that are |
| compliant with Sharia criteria. In addition, the |
| fund manager is allowed to invest a maximum of 30% |
| of the fund's net assets value in the Real estate |
| investment funds and maximum of 30% of the fund's |
| net assets value in companies that are listed in |
| Saudi "Nomu - Parallel Market". |
| Fund Facts |

| I and I doto | | |
|---------------------------|----------------|-----|
| Fund size (SAR) | 19.3 M | |
| Total net Assets | 19.1 M | |
| Fund inception date | 06/05/2007 | |
| Inception Unit Price (SAR |) 1.00 | |
| Unit Price (SAR) | 4.15 | |
| Change in Unit Price (%) | 315% | |
| Benchmark S&P Saudi Arab | ia Shariah Ind | ex |
| Currency | SAR | |
| Risk Profile | High | |
| Fund Type | Oper | ηE |
| Fund Info | Value % | |
| Total Expense Ratio | .1 M 0.6 | 06 |
| Leverage Ratio | 0 0% | |
| Dealing Fees | .01 M 0.0 | 040 |
| Fund Manager Investments | 0 0% | |
| Dividends | 0 0% | |
| Total Units 5 | .0 M | |
| | | |

8

100%

Disclaimer: Osool & Bakheet Investment Company "OBIC" has made the best efforts to ensure that data collected hereby is true and

quarantee this information nor indemnify any

nor does it offer an advice to buy, sell, or commit any investment actions. Investing in

equities or any other investment instruments

degree of risk and therefore we recommend to always consult with a qualified financial

note that the historical performance for any financial instruments or the benchmark does

not reflect and could not be considered as a guide for the future performance, and OBIC

does not guarantee that this performance will

details related to Osool & Bakheet Investment company funds and products please visit our website: www.obic.com.sa or kindly visit us at OBIC office: Riyadh, King Fahad Road,

repeat or be the same in the future. To get the Terms and Conditions and see all the

linked to equities, such as mutual funds, involves high volatility reflecting high

advisor before investing in these instruments. In addition, we would like to

unintentional error involved. The information mentioned here is not considered an advertisement for Osool &Bakheet products,

accurate, even though, "OBIC" does not

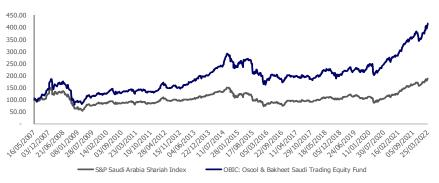
Contact Information: Tel:+966 11 419 1797 Fax:+966 11 419 1899

Saudi Arabia - Riyadh 11526

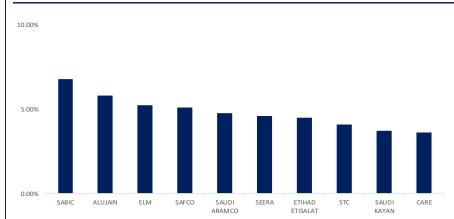
| Performance |
|-------------|
| |

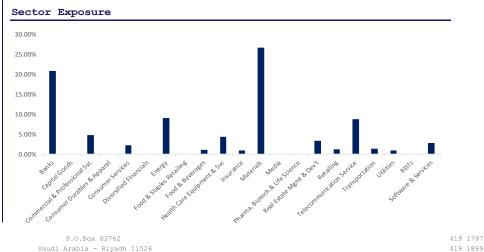
أمــولوبـخـيت OSOOL&BAKHEET

| Net return | 3 Months | YTD | 1 Year | 3 Years | 5 Years |
|-------------------|---------------|--------|--------|---------|---------|
| Fund | 17.95% | 17.95% | 32.89% | 84.24% | 111.04% |
| Benchmark | 15.67% | 15.67% | 32.58% | 61.50% | 99.88% |
| Alpha | 2.28% | 2.28% | 0.31% | 22.74% | 11.16% |
| Fund Statistic | cs | | | | |
| | 3 Months | YTD | 1 Year | 3 Years | 5 Years |
| Standard Deviatio | 5. 24% | 5.24% | 9.71% | 19.30% | 29.51% |
| Sharpe Ratio | 3.35 | 3.57 | 3.29 | 3.97 | 3.95 |
| Beta | 0.93 | 0.93 | 0.87 | 0.59 | 0.64 |
| Alpha | 2.28% | 2.28% | 0.31% | 22.74% | 11.16% |
| Tracking Error | 1.99% | 1.99% | 4.37% | 18.46% | 23.96% |
| Information Ratio | o 1.15 | 1.15 | 0.07 | 1.23 | 1.57 |
| Fund Performan | nce | | | | |



Top 10 Positions as of 01/01/2022





Info@obic.com.sa www.obic.com.sa

wnership

P.O.Box 63762

www.obic.com.sa

Equity

. الصوق المالية رقم (07–08126), سجل تجاري رقم 1010219805, رقم العضوية في الغرفة التجارية: 66 لميون «ل مىدفىوغة بالكامل ومقرها بالرياض, ترخيص andi Paid up (M

419 1899 شركة ب همة مقفلة

س مال 60م